

Volksbanken-Verbund

Update

Key Rating Drivers

The Austrian Volksbanken-Verbund (VB-Verbund) is not a legal entity but a medium-sized network of regional cooperative banks, the strong cohesion of which is primarily ensured by their mutual support scheme. VB-Verbund's Issuer Default Ratings (IDRs) apply to each of its member banks, in line with Fitch Ratings' criteria for rating banking structures backed by mutual support mechanisms.

The group's Long-Term IDR is driven by its Viability Rating (VR). The latter reflects VB-Verbund's smaller domestic franchise and less diverse business model than higher-rated peers. This results in below-average operating profitability and cost efficiency, and limits the group's financial flexibility. The VR also reflects the group's low-risk profile, resilient asset quality, adequate capitalisation, as well as good liquidity and funding profile.

Stable Business Profile: VB-Verbund has a solid post-restructuring record in operating a retailoriented cooperative franchise focused on the domestic market. Its business model generates stable revenues from traditional commercial banking, and does not rely on volatile business. However, the group is constrained by its small size, limited pricing power and lack of geographical diversification.

Low Risk Appetite: The group's robust asset quality benefits from its lending focus on domestic retail, self-employed and SME clients, conservative underwriting standards, good loan collateralisation, and granular exposures with very low concentrations.

Resilient Asset Quality: As at larger domestic banks, the group's low impaired-loans ratio has so far benefited from a resilient economy as well as substantial state support that has helped to contain unemployment and corporate defaults. Impaired loans inflows could rise moderately in 2023 as a result of the economic downturn, rising interest rates and high inflation. However, we expect the four-year average impaired loans ratio to stay below 3% in the medium term.

Resilient Profitability: We expect VB-Verbund to generate an operating profit of up to 1% of risk-weighted assets (RWAs) on a sustained basis. Increasing interest rates will gradually alleviate margin pressure. Together with loan growth, this will support the group's operating income. However, profitability could temporarily fall below this level in the coming quarters as a challenging operating environment in Austria could lead to higher loan-impairment charges (LICs), which may be only partially offset by higher revenue from rising interest rates.

Adequate Capitalisation: The group's common equity Tier 1 (CET1) ratio of 14.2% at end-2022 is adequate in light of its low risk profile and offers sufficient headroom over its capital requirement of 9.8%. The standardised approach for the calculation of RWAs will also mitigate the impact of asset-quality deterioration on the group's CET1 ratio.

Regulation Drives Funding Diversification: Stable, granular retail and SME deposits accounted for approximately 80% of VB-Verbund's funding at end-2022. The group does not rely on debt markets for funding, but has established a capital market access by issuing covered bonds, additional Tier 1, Tier 2 and senior non-preferred debt to comply with its minimum requirement for own funds and eligible liabilities (26.5% of RWAs by end-2024).

Ratings

Foreign Currency

Long-Term IDR BBB+ Short-Term IDR F2

Viability Rating bbb+

Government Support Rating

Sovereign Risk

Long-Term Foreign-Currency AA+

Long-Term Local-Currency IDR AA+ Country Ceiling AAA

Outlooks

Long-Term Foreign-Currency

Stable

Sovereign Long-Term Foreign-Currency IDR

Negative

Currency IDR

Sovereign Long-Term Local-Negative

Applicable Criteria

Bank Rating Criteria (September 2022)

Related Research

Fitch Upgrades Volksbanken-Verbund to 'BBB+'; Outlook Stable (July 2022)

Fitch Affirms Austria at 'AA+'; Outlook Negative (March 2023)

Global Economic Outlook (March 2023)

Analysts

Roger Schneider +49 69 768076 242

roger.schneider@fitchratings.com

Justus Roppertz +49 69 768076 232

justus.roppertz@fitchratings.com

1



Rating Sensitivities

Factors that Could, Individually or Collectively, Lead to Negative Rating Action/Downgrade

Pressure on the ratings could arise from a durable and material deterioration in asset quality, earnings and capitalisation, with an impaired-loans ratio above 4%, operating profit/RWAs below 0.5%, or a CET1 ratio below 11.5% without clear recovery prospects. The Short-Term IDRs are sensitive to a downgrade of the Long-Term IDRs in conjunction with a deterioration of the group's funding and liquidity profile.

Factors that Could, Individually or Collectively, Lead to Positive Rating Action/Upgrade

An upgrade of the IDRs and VR would require a significantly stronger franchise, including more diversified customer, funding and revenue bases without weakening the bank's risk profile. Fitch views this as unlikely in the near to medium term, given the bank's post-restructuring strategic plan and business model.

An upgrade would also be contingent on VB-Verbund achieving a further sustainable improvement in operating profitability with an average operating profit/RWAs of about 1.5% while maintaining its good asset quality and capitalisation.

An upgrade of the Short-Term IDRs is unlikely, as it would require a two-notch upgrade of the funding and liquidity score to 'a'.

Significant Changes from Last Review

Profitability Benefits from Higher Interest Rates

VB-Verbund's pre-impairment operating profit rose by 35% in 2022, supported by an improved net interest income of EUR468 million (EUR406 million in 2021), following higher interest rates in the eurozone. The group's operating expenses decreased to EUR500 million in 2022 from EUR515 million in 2021, in line with the long-term cost reduction plan. VB-Verbund's 2022 operating profit/RWAs of 1.3% remained below the level recorded in 2021, which was supported by reversals of pandemic-driven loan-loss allowances, but it compares favourably with the long-term average of below 1%.

Full and Early Repayment of Government Participation Rights

VB-Verbund's stable performance in recent years enabled the early repayment of the last outstanding tranche (EUR100 million, included in other non-operating expenses in the Financial Statements below) of the participation right of Austria, which was agreed to be repaid by end-2023. With the early repayment, all requirements resulting from the state aid proceedings of 2015 have been fulfilled and the EU Commission confirmed the closure of the proceedings at end-January 2023.

Following the closure of state aid proceedings, VB-Verbund is no longer subject to restrictions on its business and growth objectives. Nevertheless, we expect the group's strategy to remain focused on its core domestic businesses.

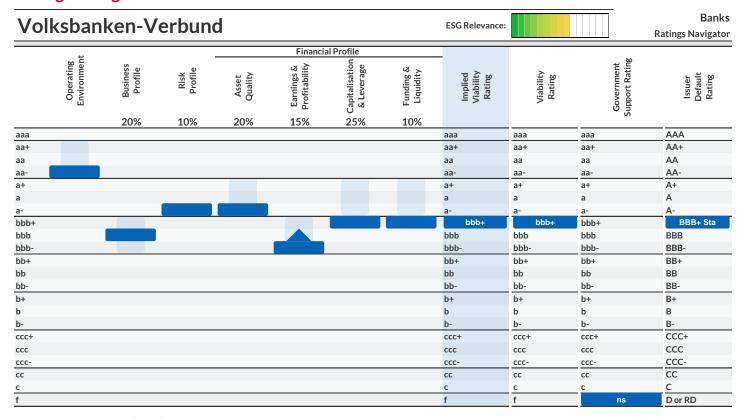
Stable Funding and Liquidity

The group has a stable funding and liquidity profile, which we view as resilient in light of the recent market developments affecting the banking sector. The group has a granular deposit base, supported by its local branch networks.

Its liquidity coverage ratio decreased to 165% by end-2022 from a high 224% at end-2021, due to partial repayment of the TLTRO III funding and valuation losses of the high-quality liquid assets portfolio. The LCR still remained well above the regulatory requirements as well as the net stable funding ratio, which was 135% at end-2022.



Ratings Navigator



The Key Rating Driver (KRD) weightings used to determine the implied VR are shown as percentages at the top. In cases where the implied VR is adjusted upwards or downwards to arrive at the VR, the KRD associated with the adjustment reason is highlighted in red. The shaded areas indicate the benchmark-implied scores for each KRD.

VR - Adjustments to Key Rating Drivers

The Capitalisation & Leverage score of 'bbb+' is below the 'a' category implied score due to the following adjustment reason: Internal capital generation and growth (negative).

The Funding & Liquidity score of 'bbb+' is below the 'a' category implied score due to the following adjustment reason: Non-deposit funding (negative).



Financials

Financial Statements

		31 Dec 22	31 Dec 21	31 Dec 20	31 Dec 19	
	Year end	Year end	Year end	Year end	Year end	
	(USDm)	(EURm)	(EURm)	(EURm)	(EURm)	
Summary income statement						
Net interest and dividend income	499	468	406	413	422	
Net fees and commissions	272	255	253	239	230	
Other operating income	-7	-7	17	9	78	
Total operating income	764	716	676	662	730	
Operating costs	533	500	515	512	534	
Pre-impairment operating profit	231	216	160	150	196	
Loan and other impairment charges	33	31	-89	126	22	
Operating profit	197	185	250	24	174	
Other non-operating items (net)	-73	-69	1	33	Ľ	
Tax	2	2	32	37	31	
Net income	123	115	219	20	149	
Other comprehensive income	17	16	9	13	-2	
Fitch comprehensive income	139	131	228	33	146	
Summary balance sheet		<u> </u>	<u> </u>			
Assets				•		
Gross loans	23,882	22,391	21,837	21,651	21,537	
- Of which impaired	449	421	463	454	538	
Loan loss allowances	293	275	273	364	286	
Net loans	23,589	22,116	21,563	21,287	21,251	
Interbank	131	123	257	438	431	
Derivatives	318	298	115	170	143	
Other securities and earning assets	2,812	2,636	2,644	2,898	2,850	
Total earning assets	26,850	25,173	24,579	24,793	24,675	
Cash and due from banks	3,705	3,473	6,921	3,944	2,072	
Other assets	616	578	595	634	750	
Total assets	31,170	29,224	32,095	29,370	27,496	
Liabilities						
Customer deposits	23,577	22,105	22,747	22,154	21,729	
Interbank and other short-term funding	1,933	1,812	3,797	1,884	412	
Other long-term funding	2,275	2,133	2,371	1,972	1,985	
Trading liabilities and derivatives	321	301	327	504	463	
Total funding and derivatives	28,106	26,351	29,242	26,513	24,589	
Other liabilities	464	435	521	518	562	
Preference shares and hybrid capital	235	220	218	293	316	
Total equity	2,366	2,218	2,115	2,047	2,028	
Total liabilities and equity	31,170	29,224	32,095	29,370	27,496	
Exchange rate		USD1 = EUR0.93756	USD1 = EUR0.884173	USD1 = EUR0.821963	USD1 = EUR0.89015	



Key Ratios

	31 Dec 22	31 Dec 21	31 Dec 20	31 Dec 19
Ratios (annualised as appropriate)		,		
Profitability				
Operating profit/risk-weighted assets	1.3	1.8	0.2	1.2
Net interest income/average earning assets	1.9	1.7	1.7	1.7
Non-interest expense/gross revenue	69.7	76.1	77.3	73.1
Net income/average equity	5.3	10.5	1.0	7.3
Asset quality				
Impaired loans ratio	1.9	2.1	2.1	2.5
Growth in gross loans	2.5	0.9	0.5	3.6
Loan loss allowances/impaired loans	65.4	59.1	80.2	53.2
Loan impairment charges/average gross loans	0.1	-0.4	0.6	0.1
Capitalisation			<u> </u>	
Common equity Tier 1 ratio	14.2	14.4	14.1	12.9
Fully loaded common equity Tier 1 ratio	14.0	14.1	13.5	12.8
Tangible common equity/tangible assets	7.3	4.8	5.9	6.5
Basel leverage ratio	7.4	6.6	7.3	7.5
Net impaired loans/common equity Tier 1	7.2	9.6	4.5	13.2
Funding and liquidity		<u>.</u>	<u> </u>	
Gross loans/customer deposits	101.3	96.0	97.7	99.1
Liquidity coverage ratio	164.9	223.7	194.0	142.1
Customer deposits/total non-equity funding	84.1	78.1	84.2	88.9
Net stable funding ratio	135.4	138.0	141.3	133.5
Source: Fitch Ratings, Fitch Solutions, VB-Verbund			·	




Support Assessment

Commercial Banks: Government Suppo	ort	
Typical D-SIB GSR for sovereign's rating level (assuming high propensity)	A+ to A-	
Actual jurisdiction D-SIB GSR	ns	
Government Support Rating	ns	
Government ability to support D-SIBs		
Sovereign Rating	AA+/ Stable	
Size of banking system	Neutral	
Structure of banking system	Neutral	
Sovereign financial flexibility (for rating level)	Neutral	
Government propensity to support D-SIBs		
Resolution legislation	Negative	
Support stance	Neutral	
Government propensity to support bank		
Systemic importance	Neutral	
Liability structure	Neutral	
Ownership	Neutral	
The colours indicate the weighting of each KRD in th	ne assessment.	
Higher influence Moderate influence	Lower influence	

VB-Verbund's GSR reflects Fitch's view that senior creditors can no longer rely on full extraordinary state support. This is driven by the EU's Bank Recovery and Resolution Directive, which has been in force in Austria since 2015.



Environmental, Social and Governance Considerations



How relevant are E, S and G issues to the overall credit rating? Highly relevant, a key rating driver that has a significant impact on the rating on an individual basis. Equivalent to "higher" relative importance within Navigator. Relevant to rating, not a key rating driver but has an impact on the rating in combination with other factors. Equivalent to "moderate" relative importance within Navigator. Minimally relevant to rating, either very low impact or actively managed in a way that results in no impact on the entity rating. Equivalent to "lower" relative importance within Navigator. Irrelevant to the entity rating but relevant to the sector.

Environmental (E)

General Issues	Score	Impact	Sector-Specific Issues	Reference
GHG Emissions & Air Quality	1		n.a.	n.a.
Energy Management	1		n.a.	n.a.
Water & Wastewater Management	1		n.a.	n.a.
Waste & Hazardous Materials Management; Ecological Impacts	1		n.a.	n.a.
Exposure to Environmental Impacts	2		Impact of extreme weather events on assets and/or operations and corresponding risk appetite & management; catastrophe risk; credit concentrations	Business Profile (incl. Management & governance); Risk Profile; Asset Quality

E Scale					
5					
4					
3					
2					
1					

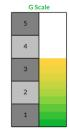
Social (S)

General Issues	Score	Impact	Sector-Specific Issues	Reference
Human Rights, Community Relations, Access & Affordability	2		Services for underbanked and underserved communities: SME and community development programs; financial literacy programs	Business Profile (incl. Management & governance); Risk Profile
Customer Welfare - Fair Messaging, Privacy & Data Security	3		Compliance risks including fair lending practices, mis-selling, repossession/foreclosure practices, consumer data protection (data security)	Operating Environment; Business Profile (incl. Management & governance); Risk Profile
Labor Relations & Practices	2		Impact of labor negotiations, including board/employee compensation and composition	Business Profile (incl. Management & governance)
Employee Wellbeing	1		n.a.	n.a.
Exposure to Social Impacts	2		Shift in social or consumer preferences as a result of an institution's social positions, or social and/or political disapproval of core banking practices	Business Profile (incl. Management & governance); Financial Profile

S Scale						
5						
4						
3						
2						
1						

Governance (G)

General Issues	Score	Impact	Sector-Specific Issues	Reference
Management Strategy	3		, ,	Business Profile (incl. Management & governance)
Governance Structure	3		Board independence and effectiveness; ownership concentration; protection of creditor/stakeholder rights; legal/compliance risks; business continuity; key person risk; related party transactions	Business Profile (incl. Management & governance); Earnings & Profitability; Capitalisation & Leverage
Group Structure	3		Organizational structure; appropriateness relative to business model; opacity; intra-group dynamics; ownership	Business Profile (incl. Management & governance)
Financial Transparency	3		Quality and frequency of financial reporting and auditing processes	Business Profile (incl. Management & governance)



Unless otherwise disclosed in this section, the highest level of ESG credit relevance is a score of '3'. This means ESG issues are credit neutral or have only a minimal credit impact on the entity, either due to their nature or the way in which they are being managed by the entity. For more information on Fitch's ESG Relevance Scores, visit www.fitchratings.com/esg.



For information on the solicitation status of the ratings included within this report, please refer to the solicitation status shown in the relevant entity's summary page of the Fitch Ratings website.

For information on the participation status in the rating process of an issuer listed in this report, please refer to the most recent rating action commentary for the relevant issuer, available on the Fitch Ratings website.

DISCLAIMER & DISCLOSURES

All Fitch Ratings (Fitch) credit ratings are subject to certain limitations and disclaimers. Please read these limitations and disclaimers by following this link: https://www.fitchratings.com/rating-definitions-document details Fitch's rating definitions for each rating scale and rating categories, including definitions relating to default. Published ratings, criteria, and methodologies are available from this site at all times. Fitch's code of conduct, confidentiality, conflicts of interest, affiliate firewall, compliance, and other relevant policies and procedures are also available from the Code of Conduct section of this site. Directors and shareholders' relevant interests are available at https://www.fitchratings.com/site/regulatory. Fitch may have provided another permissible or ancillary service to the rated entity or its related third parties. Details of permissible or ancillary service(s) for which the lead analyst is based in an ESMA- or FCA-registered Fitch Ratings company (or branch of such a company) can be found on the entity summary page for this issuer on the Fitch Ratings website.

In issuing and maintaining its ratings and in making other reports (including forecast information), Fitch relies on factual information it receives from issuers and underwriters and from other sources Fitch believes to be credible. Fitch conducts a reasonable investigation of the factual information relied upon by it in accordance with its ratings methodology, and obtains reasonable verification of that information from independent sources, to the extent such sources are available for a given security or in a given jurisdiction. The manner of Fitch's factual investigation and the scope of the third-party verification it obtains will vary depending on the nature of the rated security and its issuer, the requirements and practices in the jurisdiction in which the rated security is offered and sold and/or the issuer is located, the availability and nature of relevant public information, access to the management of the issuer and its advisers, the availability of pre-existing third-party verifications such as audit reports, agreed-upon procedures letters, appraisals, actuarial reports, engineering reports, legal opinions and other reports provided by third parties, the availability of independent and competent third-party verification sources with respect to the particular security or in the particular jurisdiction of the issuer, and a variety of other factors. Users of Fitch's ratings and reports should understand that neither an enhanced factual investigation nor any third-party verification can ensure that all of the information Fitch relies on in connection with a rating or a report will be accurate and complete. Ultimately, the issuer and its advisers are responsible for the accuracy of the information they provide to Fitch and to the market in offering documents and other reports. In issuing its ratings and its reports, Fitch must rely on the work of experts, including independent auditors with respect to financial statements and predictions about future events that by their nature cannot be verified as fact

The information in this report is provided "as is" without any representation or warranty of any kind, and Fitch does not represent or warrant that the report or any of its contents will meet any of the requirements of a recipient of the report. A Fitch rating is an opinion as to the creditworthiness of a security. This opinion and reports made by Fitch are based on established criteria and methodologies that Fitch is continuously evaluating and updating. Therefore, ratings and reports are the collective work product of Fitch and no individual, or group of individuals, is solely responsible for a rating or a report. The rating does not address the risk of loss due to risks other than credit risk, unless such risk is specifically mentioned. Fitch is not engaged in the offer or sale of any security. All Fitch reports have shared authorship. Individuals identified in a Fitch report were involved in, but are not solely responsible for, the opinions stated therein. The individuals are named for contact purposes only. A report providing a Fitch rating is neither a prospectus nor a substitute for the information assembled, verified and presented to investors by the issuer and its agents in connection with the sale of the securities. Ratings may be changed or withdrawn at any time for any reason in the sole discretion of Fitch. Fitch does not provide investment advice of any sort. Ratings are not a recommendation to buy, sell, or hold any security. Ratings do not comment on the adequacy of market price, the suitability of any security for a particular investor, or the tax-exempt nature or taxability of payments made in respect to any security. Fitch receives fees from issuers, insurers, guarantors, other obligors, and underwriters for rating securities. Such fees generally vary from US\$1,000 to US\$1,500,000 (or the applicable currency equivalent) per issue. In certain cases, Fitch will rate all or a number of issues issued by a particular insurer or guarantor, for a single annual fee. Such fees are expected to vary fro

For Australia, New Zealand, Taiwan and South Korea only: Fitch Australia Pty Ltd holds an Australian financial services license (AFS license no. 337123) which authorizes it to provide credit ratings to wholesale clients only. Credit ratings information published by Fitch is not intended to be used by persons who are retail clients within the meaning of the Corporations Act 2001.

Fitch Ratings, Inc. is registered with the U.S. Securities and Exchange Commission as a Nationally Recognized Statistical Rating Organization (the "NRSRO"). While certain of the NRSRO's credit rating subsidiaries are listed on Item 3 of Form NRSRO and as such are authorized to issue credit ratings on behalf of the NRSRO (see https://www.fitchratings.com/site/regulatory), other credit ratings usbidiaries are not listed on Form NRSRO (the "non-NRSROs") and therefore credit ratings issued by those subsidiaries are not issued on behalf of the NRSRO. However, non-NRSRO personnel may participate in determining credit ratings issued by or on behalf of the NRSRO.

Copyright © 2023 by Fitch Ratings, Inc., Fitch Ratings Ltd. and its subsidiaries. 33 Whitehall Street, NY, NY 10004. Telephone: 1-800-753-4824, (212) 908-0500. Fax: (212) 480-4435. Reproduction or retransmission in whole or in part is prohibited except by permission. All rights reserved.